



Inglés V LSHI 2305



# Índice

General information	1
Methodology	2
Evaluation	6
Bibliography	7
Recommendations	8
Syllabus	9
Teaching notes per topic	
Teaching notes per topic	11
Learning outcomes	
	2/.

# General information

O Banner code: LSHI2305

O Modality: face to face-online

#### **Course competence**

To understand the main ideas of complex texts, interact with fluency, and communicate easily with native speakers through clear, detailed texts on a variety of topics and express their opinions.



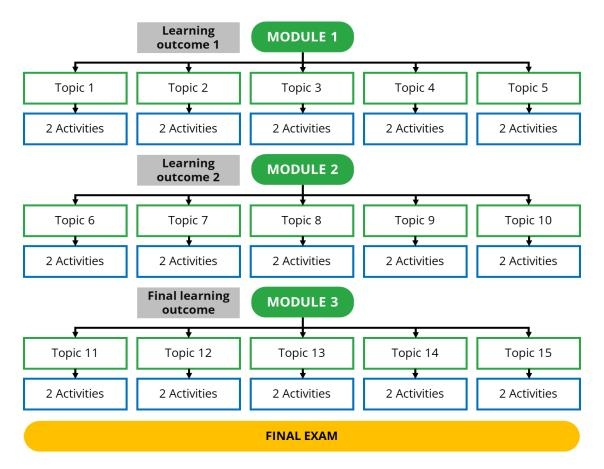


# Methodology

#### 1. Course features

- The course is taught with the Challenge Based Learning teaching technique.
- The course consists of 160 hours, 75 of guided learning and 85 of independent learning. The student must complete at least five hours of independent learning per week to acquire the corresponding English competence.
- The course is designed to develop a general competence through the four skills (listening, reading, speaking, and writing).
- The contents are divided into three modules.
- Five topics are reviewed in each module through written explanations.
- There are different self-activities developed in each topic with a "check my answers" box.
- The development of the course is made by:
- 30 activities, two per topic which do not have a weight in the Grade Point Average (GPA).
  Therefore, they allow for multiple attempts, and their grade will provide a change to assess
  performance. The main objective is to identify the concepts you have a better comprehension
  and those concepts you need to reinforce. However, answering these activities is a requirement
  to be eligible to take the final exam.
- There are three learning outcomes to total, one learning outcome per module with a rubric.
- One final evaluation. (In the first four English courses, the final exam will have a similar structure as the OET, but in English V, the final exam is the OET. Keep that in mind!
- This course is predesigned; thus, there will not be modifications in the content, activities or any other item or weight previously stated.

#### 2. Course structure



#### 3. Didactic method

The educational model of Tecmilenio University, whose vision is 'to train people with a life purpose and the skills to achieve it', is focused on the development of unique competencies that distinguish its students from the rest. These skills enable them to perform in different contexts, foreseen or unpredictable, empowering them to be self-learners and to learn. Considering the elements of the university's well-being and happiness ecosystem, this model, vision, and competencies are designed to foster human flourishing.

This course is designed through Challenge Based Learning, in other words, a framework used to improve learning and organizational behavior. Moreover, it encourages students to establish daily routines to complete the following:

- Two activities per topic.
- Self-activities included in the content of each topic.
- Learning outcomes.
- Final evaluation.

First, there are 30 activities, two per topic, that allow the student to review and practice what he/she has learned. It is important to emphasize each activity is based on Bloom's taxonomy and the main structure of the OET exam,

and they have a specific purpose such as remembering, understanding, applying, analyze, among others. Remember that answering these activities is a requirement to be eligible to take the final exam. Moreover, there are three learning outcomes, one per module to test the student's understanding of every module. Also, there is a final evaluation of the course that assesses the student's comprehension of the whole course.

Finally, the CBL didactic method establishes three main objectives for the student.

- 1. To engage.
- 2. To investigate.
- 3. To act.

#### 4. How to study the course?

To begin with, this course consists of different topics, activities, and learning outcomes. The topics consist of written explanations and videos that provide a practical overview of each topic. The student must make sure to examine the additional resources and the written content. Once the student has reviewed the content, answering the 30 activities requires the student to go to the "Assignments" section and open the corresponding activities for each topic. Therefore, studying is essential since each one of them will be given to the student automatically. There are different types of activities such as true or false, matching, ordering, numeric, multiple choice, and fill-in-the-blanks.

After completing each module that includes topics and activities, the student must complete the learning outcome corresponding to the module.

#### Final evaluation

The student must answer the final evaluation once all the course has been completed. Therefore, it is critical to study and clarify any remaining doubts or questions. This final evaluation will be an exam similar to the OET in English I, II, III and IV, but in English V the students will have to answer the OET. The faculty leader will provide the necessary licenses to take the test.

#### Scores and course sequence of English courses levels I-V

OET placement test	Score needed	Course ID	Course score and level	Courses				
	0>10	LSHI2301 English I	0-20 <b>A</b> 1	LSHI2301 English I	LSHI2302 English II	LSHI2303 English III	LSHI2304 English IV	LSHI2305 English V
	11>20	LSHI2302 English II	21-40 A2		LSHI2302 English II	LSHI2303 English III	LSHI2304 English IV	LSHI2305 English V
	21>40	LSHI2303 English III	41-50 B1		_	LSHI2303 English III	LSHI2304 English IV	LSHI2305 English V

41-50	LSHI2304 English IV	51-60 B1+		LSHI2304 English IV	LSHI2305 English V
41>61	LSHI2305 English V				LSHI2305 English V

# Evaluation weight: table I of English I to IV and table for English V

Deliverable	Weight	Description	Week
Learning outcome 1	10%	Partial learning outcome aiming to develop listening, reading, speaking, and writing skills, focusing mostly on speaking.	Week 5
Learning outcome 2	10%	Partial learning outcome aiming to develop listening, reading, speaking, and writing skills, focusing mostly on speaking.	Week 11
Final learning outcome	20%	Partial learning outcome aiming to develop listening, reading, speaking, and writing skills, focusing mostly on speaking.	Week 17
Final exam	60%	From English I to IV there is a final exam with a structure similar to the OET.  In English V the final evaluation is the OET.	Week 17
Total	100%	All the 30 activities and learning have the right to answer the fina	



# **Evaluation**

Unit	ltem	Weight
1	Learning outcome 1	10
1	Learning outcome 2	10
1	Final learning outcome	20
1	Final exam	60%
	Total	100 points

# OET contributes 60% to the final grade table.

OET Points	OET Value =60%
o to 30	0
31 to 40	20
41 to 50	40
51 to 55	60
56 to 58	80
59 or more	100

# Students Enrolled in English V (LSHI2305)


Only students enrolled in English V (LSHI2305) will take the OET at the end of the course as part of their final evaluation.

1. You must take the OET exam on the scheduled date according to the course agenda (final exam) and achieve the required score to enroll in specialized English electives (61 points OET, 543 TOEFL, level B2).

- 2. The cost of each OET application will be covered by the campus and should be budgeted annually.
- 3. All OET scores obtained must be recorded in the banner system (SOATEST) with the corresponding codes.
- 4. The retake English exam will be the OET, requiring a score of at least 61 points to consider the subject passed.

# Bibliography

- → This course does not require a textbook.
- This course does not require a supplementary book.





#### Recommendations

- Training material on the Canvas technology platform
  - Digital tutorial for teachers: <a href="https://bit.ly/2SbMaNK">https://bit.ly/2SbMaNK</a>
  - Digital tutorial for students: <a href="https://bit.ly/35IBnP6">https://bit.ly/35IBnP6</a>
- Where or to whom do I report a detected error in the course content?

You can report it to the account <u>atencioncursos@servicios.tecmilenio.mx</u>, but we ask that you also report suggestions for the content and activities of the course.

• Who tells me the number of sessions and time of each session in the weeks?

The teaching coordinator must provide you with this information.

In which weeks are the partial exams and the final exam given?

Consult with your teaching coordinator the calendars according to the modality.

Do I have to register the grades on banner and on the educational platform?

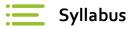
Yes, it is important that you register grades on the platform so that students are informed of their progress and receive feedback from you on everything they do in the course. Banner is the official record of the student's progress.

The graded activities within each topic and calendar, as well as the course's final presentation, include a rubric that must be used to grade the student's work. This is especially important for our competency model since it is how we measure the development of skills in our students. Each rubric is located in the assignments section, specifically with the name of the week in which it needs to be evaluated.

It is necessary to use the rubric in the final evidence section to grade the final rubric, since the use of the rubric for grading will be constantly audited.

Video available for grading with rubrics.

- How to find a rubric: <a href="https://youtu.be/QqDKeZvqtAl">https://youtu.be/QqDKeZvqtAl</a>
- How to grade assignments using rubrics: <a href="https://youtu.be/mAblsLAglp4">https://youtu.be/mAblsLAglp4</a>



Topic 1	Tell me more
1.1	Question formation.
1.2	Auxiliary verbs, the, the + comparatives
1.3	Vocabulary: compound adjectives and modifiers
Topic 2	How have you been?
2.1	Present perfect simple and continuous
2.2	Using adjectives as nouns, adjective order
2.3	Vocabulary and pronunciation: illnesses and injuries $/ \int / dz / t / dz / t / dz / dz / dz / dz /$
Topic 3	That's a story!
3.1	Narrative tenses, past perfect continuous, so / such that
3.2	The position of adverbs and adverbial phrases
3-3	Vocabulary: air travel, adverbs, and adverbial phrases
Topic 4	What the future holds
4.1	Future perfect and future continuous
4.2	Zero and first conditionals, future time clauses
4-3	Vocabulary: the environment, weather, expressions with take
Topic 5	What if
5.1	Unreal conditionals
5.2	Wish for present / future, wish for past regrets
5-3	Vocabulary: feelings and expressing feelings with adverbs or -ed or -ing adjectives
Topic 6	Burn the midnight oil
6.1	Used to, be used to, and get used to
6.2	Gerunds and infinitives
6.3	Vocabulary and pronunciation: sleep /s/ and /z/, and music
Topic 7	Break a leg
7.1	Past modals: must have, etc., would rather
7.2	Verbs of the senses
7-3	Vocabulary: verbs often confused and the body
Topic 8	The latest news
8.1	The passive (all forms); have something done; it is said that, he is thought to, etc.

	Departing yorks
8.2	Reporting verbs
8.3	Vocabulary: crime and punishment, and the media
Topic 9	Fish where the fish are
9.1	Clauses of contrast and purpose
9.2	Uncountable and plural nouns
9-3	Vocabulary: advertising, business, prefixes, and suffixes
Topic 10	Fact or fiction
10.1	Quantifiers: all, every, both, etc.
10.2	Articles
10.3	Vocabulary: science and collocations
Topic 11	Sharpening the pencil
11.1	Compounds of some, any, no, every
11.2	Relative clauses
11.3	Vocabulary: euphemisms
Topic 12	Ahead of the curve
12.1	Ellipsis and substitution
12.2	Conjunctions: although, despite, in spite of, otherwise, unless
12.3	Vocabulary: titles in the workplace
Topic 13	Tangled timelines
13.1	Mixed conditionals
13.2	Inversion with negative adverbials – adding emphasis
13.3	Vocabulary: different ways of saying if
Topic 14	A clean bill of health
14.1	Clauses of contrast, purpose, reason, and result
14.2	Discourse markers – linking words
14.3	Vocabulary: health
Topic 15	Getting on our soapbox
15.1	The subjunctive
15.2	Cleft sentences
15.3	Vocabulary: politics



# Teaching notes per topic

By the end of this course, students are expected to reach a B2 level of English according to the CEFR, which will be assessed in the final exam (OET).

All the topics are divided into three subtopics. The first two focus on grammar aspects of English, and the last one focuses on vocabulary.

At the end of each subtopic, students will find exercises to practice the concepts. Students must complete two activities per topic as well as a learning outcome focused on speaking after each module. This course will be enriched by your knowledge and experience, do not hesitate to add your essence to it!

Topic 1

Tell me more

This topic focuses on question formation, auxiliary verbs, and comparatives.

#### **Teaching notes**

 The first subtopic focuses on question formation to provide students with the necessary basis to form them correctly. Students should be familiar with the basic rules. We suggest this resource for more practice on indirect questions.

Test-English. (n.d.). *Indirect questions*. Retrieved from https://test-english.com/grammar-points/b1-b2/indirect-questions/

- In all the examples you will see contractions. It is important to remind the students of the full form and that contractions are commonly used in spoken communication.
- The second subtopic focuses on auxiliary verbs and comparatives. Most students should be familiar with these concepts, but what could be new is using auxiliary verbs to show emphasis. When reviewing the comparatives, make sure you tell students that they cannot separate the more, etc. from the adjective or adverb that goes with it; and that occasionally we just use the two comparatives, as in "the more, the merrier". For more practice, we suggest this resource.

Test-English. (n.d.). *The ... the... comparatives*. Retrieved from https://test-english.com/grammar-points/b1-b2/the-the-comparatives/

 The vocabulary section is aimed at making spoken communication easier. As an extra challenge, you can incorporate idioms as fun practice after each topic. In this topic, we suggest using this exercise.

IELTS BUDDY. (n.d.). *Idioms Practice*. Retrieved from https://www.ieltsbuddy.com/idioms-practice.html

# Topic 2 How have you been?

This topic focuses on presenting perfect simple and continuous, how to use adjectives as nouns and organize them, and vocabulary about illnesses, injuries, clothes, and fashion.

#### **Teaching notes**

Students at this level should have some knowledge about when to use present perfect simple
and continuous. The aim is to help them practice more and emphasize that the present perfect
continuous is used to highlight both the continuity and temporary nature of an action. We
suggest the following resource for more practice.

BRITISH COUNCIL. (n.d.). *Present perfect: simple and continuous*. Retrieved from https://learnenglishteens.britishcouncil.org/grammar/b1-b2-grammar/present-perfect-simple-continuous

The second part of the topic focuses on adjectives as nouns and adjective order. It is important
to highlight that we seldom use more than three adjectives. To practice more, we suggest the
following resource.

BRITISH COUNCIL. (n.d.). *Adjective order*. Retrieved from https://learnenglish.britishcouncil.org/grammar/english-grammar-reference/adjective-order

- The vocabulary is meant to expand students' knowledge about illnesses, injuries, clothes, and fashion to help them engage in casual conversation.
  - To practice vocabulary about illnesses and injuries, we suggest the following listening resource: OXFORD online english. (n.d.). *Injuries and First Aid – Listening Lesson (B1)*.
     Retrieved from https://www.oxfordonlineenglish.com/injuries-first-aid.
  - To practice vocabulary about clothes and fashion, we suggest the following listening resource: Oliveira, S. (2023). English Listening Test: Clothing & Fashion. Retrieved from https://www.espressoenglish.net/english-listening-test-clothing-fashion/

# Topic 3 That's a story!

This topic focuses on narrative tenses, past perfect and continuous, so/such... that, the position of adverbs and adverbial phrases, and vocabulary about air travel, adverbs, and adverbial phrases.

#### **Teaching notes**

 Students should have some knowledge about the narrative tenses, perhaps the only new material would be the past perfect continuous. Just make sure to emphasize that the continuous is only used with action verbs. For more practice on narrative tenses, we suggest the following resource.

Test-English. (n.d.). *Narrative tenses – all past tenses*. Retrieved from https://test-english.com/grammar-points/b1-b2/narrative-tenses/

- For more practice on the intensifiers, so/such... that, we suggest the following resource.
   BRITISH COUNCIL. (n.d.). Intensifiers: 'so' and 'such'. Retrieved from https://learnenglish.britishcouncil.org/grammar/b1-b2-grammar/intensifiers-so-such
- Regarding the position of adverbs and adverbial phrases, students should have an instinctive knowledge of the topic, so it could be more beneficial to use "what sounds right" instead of focusing heavily on the rules. A tip you could give students is, "if you do not know where the adverb goes, put it before the main verb". For more practice, we suggest the following resource.

Test-English. (n.d.). *Position of adverbs and adverb phrases*. Retrieved from https://test-english.com/grammar-points/b1-b2/position-of-adverbs/

• In the vocabulary part, it is useful to highlight that *actually* is a false friend, and it means *in fact*, that *especially* is used to express *above all* and *specially* is only used with adjectives or participial adjectives, and the difference between *at the end* and *in the end*. To practice the vocabulary, we suggest the following listening exercise.

ESLFlow. (n.d.). Airport and Air Travel Language and Speaking Skills Exercises and Worksheets. Retrieved from https://eslflow.com/airports-and-aviation-vocabulary-and-speaking-exercises.html

Topic 4 What the future holds

This topic focuses on the future perfect and continuous, zero and first conditionals, future time clauses, and vocabulary to talk about the environment, weather, as well as expressions with take.

#### **Teaching notes**

Students may know how the future perfect and future continuous work through readings. We
recommend highlighting that the future perfect emphasizes the completion of the action and
that the future continuous is often used with action verbs and as an alternative to going to or the
present continuous to talk about future plans. To practice more, we suggest the following
resource.

BRITISH COUNCIL. (n.d.). *Future continuous and future perfect.* Retrieved from https://learnenglish.britishcouncil.org/grammar/b1-b2-grammar/future-continuous-future-perfect

Students could have some knowledge about the zero conditional. If you have an advanced class,
 you can mention that this conditional can also be used in the past, for instance: if people didn't

work, they didn't have money. Students should know by now how to use the first conditional; the new aspect is that they can use the future perfect and future continuous in the main clause. We suggest the following listening exercise for more practice.

elllo. (n.d.). *First Conditional*. Retrieved from https://www.elllo.org/class/B1/B1-10-First-Conditional.html

- In the future time clauses part of the topic, it is important to emphasize that a future tense can never be used after if or any of the future time clauses.
- To practice the vocabulary, we suggest the following listening exercise. ESLeSchool. (n.d.). *Talking about the Weather*. Retrieved from https://www.esleschool.com/ib-talking-weather/

# Topic 5 What if...

This topic focuses on unreal conditionals, wish for present or future situations and past regrets, and vocabulary about feelings.

#### **Teaching notes**

- Students should know the structure of second and third conditionals, in this topic we only contrast them and try to focus on oral fluency (using contractions). It is important to emphasize that the second conditional is used to refer to hypothetical situations in the present or future which could be changed or not, for example, "If you ate better, you would have better health". It is also worth highlighting that the third conditional talks about hypothetical situations in the past that did not happen, for example, "If I had known that was the winning ticket, I would have bought it". Mixed conditionals will be addressed later in the course, we suggest not focusing too much on them. For more practice, we suggest the following listening exercises.
  - BRITISH COUNCIL. (n.d.). Third conditional. Retrieved from https://learnenglishteens.britishcouncil.org/grammar/b1-b2-grammar/third-conditional
  - Sound Grammar. (n.d.). Past Conditional / Regrets. Retrieved from https://soundgrammar.com/learn/L5-CEFR-B2/L5-10-past-conditional.htm
- In the second subtopic, it is useful to mention that wish + simple past is used with the pronouns I or we to talk about things we would like to be different and that the past tense has a future meaning, for example, "I wish I was taller. If I were taller, I'd play basketball". In this section, it is important to highlight that wish + would/wouldn't is only used to talk about things we would like other people to do. We never use this structure with the pronouns I or we. Also, remind students that would and had can be contracted ('d) for more fluency. For more practice, we suggest the following resource.

BRITISH COUNCIL. (n.d.). *Wishes and hypotheses*. Retrieved from https://learnenglish.britishcouncil.org/grammar/english-grammar-reference/wishes-and-hypotheses

 The vocabulary section focuses on feelings and expressing feelings with adverbs or -ed or -ing adjectives. We suggest the following listening exercise for more practice.

elllo. (n.d.). *Mad and Embarrassed*. Retrieved from https://www.elllo.org/english/1201/1210-Vella-EmotionHer.htm

Topic 6 Burn the midnight oil

The grammar focus of this topic is on used to, be used to, get used to, gerunds, and infinitives. The vocabulary includes terms related to sleep and music, and the pronunciation of /s/ and /z/.

#### **Teaching notes**

• Using used to to talk about past habits should not be new for students, however, some could make mistakes with didn't use to. It is important to remind students that when speaking, it is better to contract would ('d) for fluency. The new structure for students is be used to or get used to + gerund. A common mistake is to use the base form instead of the gerund or a noun ("I'm used to taking a shower / showering take a shower"). It is also crucial to highlight the difference between be used to and get used to (you can use the example "be angry" and "get (become) angry"). We suggest the following listening resource for more practice.

LEARNENGLISH-ONLINE. (n.d.). *Used To Listening Exercise – Somebody I Used to Know*. Retrieved from https://www.learnenglish-online.com/listening/music/somebodyiusedtoknow.html

Students should already know that gerunds can be used with infinitives (with to) and base forms after certain verbs. In this section, the focus should be on polishing that previous knowledge, and introducing verbs that can take either form or that mean something completely different depending on the tense. It is important to highlight that try + gerund is used for advice, and needs + gerund is an alternative to a passive construction (The car needs to be cleaned/The car needs cleaning). For more practice, we suggest the following resource.

University of Victoria. (n.d.). *Gerunds and Infinitives* 1. Retrieved from https://continuingstudies.uvic.ca/elc/studyzone/410/grammar/gerinf1

• To practice the pronunciation of words with /s/ or /z/ sounds, we suggest using the following listening resource.

Portal Académico. (n.d.). *PRONUNCIATION: /S/, /Z/, /IZ/.* Retrieved from https://portalacademico.cch.unam.mx/ingles2/what-do-you-do-in-your-free-time/pronunciation

- The vocabulary about music and sleep aims for better fluency in communication. To practice more, we suggest using the following listening resources.
  - RANDALL'S ESL CYBER LISTENING LAB. (n.d.). General Listening Quiz "RADIO STATIONS". Retrieved from https://www.esl-lab.com/intermediate/radio-stations/
  - RANDALL'S ESL CYBER LISTENING LAB. (n.d.). General Listening Quiz "SLEEPING PROBLEM". Retrieved from https://www.esl-lab.com/intermediate/sleeping-problem/

# Topic 7 Break a leg

This topic focuses on past modals, verbs of senses, and vocabulary regarding verbs that are often confused and the body.

#### **Teaching notes**

• Students should already know some of these modal verbs to make deductions about the present, this first section aims to use the same modal verbs for deductions about the past. It is important to highlight that should have / ought to have are used to criticize someone's actions. It is also relevant to remind students of negative contractions and have ('ve) for fluency. We suggest the following listening resources for more practice.

Pasarán G. (n.d.). *B2.3 Listening Past Modals*. Retrieved from https://www.liveworksheets.com/worksheets/en/English\_as\_a\_Second\_Language\_(ESL)/Past\_modals/B2.3\_Listening\_Past\_Modals\_gj1969910rz

• The second section of the topic focuses on the verbs of the senses. Students should already know how to use *look* + *adjective* and *look like* + *noun*. This section aims to use these structures with other verbs and introduce the structure *as if*. We suggest the following resource for more practice.

Test-English. (n.d.). *Verbs of the senses: look, sound, feel, etc.* Retrieved from https://test-english.com/grammar-points/b1-b2/verbs-of-the-senses/

- The last section of the topic focuses on verbs that are often confused and advanced vocabulary about the body. We suggest the following resources for more practice.
  - CAMBRIDGE. (n.d.). Easily confused words. Retrieved from https://www.cambridgeenglish.org/learning-english/activities-for-learners/b1v055-easily-confused-words
  - elllo. (n.d.). Body Idioms Part 1. Retrieved from https://www.elllo.org/english/1451/1465-MegTodd-BodyIdioms.htm

# Topic 8 The latest news

This topic focuses on the passive (all forms), the causative (have), reporting verbs, vocabulary about crime, punishment, and the media.

#### **Teaching notes**

- Students should be familiar with all the different forms of the passive, but you might want to review the structure. Students tend to overuse by, try to highlight that it is not necessary in all cases. Students might have issues with the causative, point out that this structure is used to get somebody to do something for you, and at times, it can also be used to express that something (usually bad) has been done to you (I had my bike stolen). The aim of the part concerning "it is said that..." "he is thought to..." is just to help students get familiar with the structure. For more practice, we suggest the following resources.
  - Test-English. (n.d.). The passive voice all tenses. Retrieved from https://test-english.com/grammar-points/b1-b2/passive-voice-all-tenses/
  - University of Victoria. (n.d.). Causatives 1. Retrieved from https://continuingstudies.uvic.ca/elc/studyzone/490/grammar/causatives1
- Students should already know how to use reported speech with say, tell, ask, etc. Highlight that these new reporting verbs are an alternative to expressing more accurately what someone else is saying. Emphasize that we commonly use the negative infinitive (not to + verb) and the negative gerund (not + verb ing) after reporting verbs. For more practice, we suggest the following resource.

University of Victoria. (n.d.). *Reported Speech* 1. Retrieved from https://continuingstudies.uvic.ca/elc/studyzone/490/grammar/reported-speech1

- The last part of the topic focuses on vocabulary about crime and punishment and the media. We suggest the following resources for more practice.
  - Benchmark Education Solutions. (n.d.). *IELTS Vocabulary News and Media*. Retrieved from <a href="https://edubenchmark.com/blog/ielts-vocabulary-news-and-media/">https://edubenchmark.com/blog/ielts-vocabulary-news-and-media/</a>
  - Test-English. (n.d.). FIGHTING CRIME BY ANALYSING HANDWRITING B1+ LISTENING TEST. Retrieved from https://test-english.com/listening/b1-b2/fighting-crime-analysing-handwriting/

# Topic 9 Fish where the fish are

This topic focuses on clauses of contrast and purpose, uncountable and plural nouns, and vocabulary about advertising, business, prefixes, and suffixes.

#### **Teaching notes**

• Students should already know what although means, you can use that to introduce even though and though, just highlight that the difference between the three is the level of formality and sentence position. In this part, it is also important to emphasize that in order to and so as to are more formal than to. A common mistake in this section is that students use for + infinitive ("I went to school for to talk to my mentor"). Regarding the clauses of purpose, it is crucial to let students know that when there is a new subject, we must use so that, not in order to, to, or so as to ("We changed classrooms so that in order to students would be more comfortable"). For more practice, we suggest the following resource.

Test-English. (n.d.). *Clauses of contrast and purpose*. Retrieved from https://test-english.com/grammar-points/b1-b2/clauses-contrast-purpose/

- The second part of the topic should not be new for students. It is important to highlight that even if nouns end in *s*, they can be uncountable, like *politics* and *news*. Here students learn how to talk about individual items using *a piece of* or an undetermined amount using *some*. The list of nouns is not too long, encourage students to learn them by heart. For more practice, we suggest the following resources.
  - University of Victoria. (n.d.). Collective Nouns and Pronouns Exercise. Retrieved from https://continuingstudies.uvic.ca/elc/studyzone/410/grammar/410-collective-nounspronouns1
  - University of Victoria. (n.d.). How to Count Non-Count Nouns 1. Retrieved from https://continuingstudies.uvic.ca/elc/studyzone/33o/grammar/mass1/
- The vocabulary section focuses on new everyday words for students. To practice more, we suggest the following resources.
  - BlinkLearning. (n.d.). Activity A. Unit 1 VOCABULARY. Retrieved from https://www.blinklearning.com/coursePlayer/clases2.php?idclase=36643519&idcurso=7 21400
  - BRITISH COUNCIL. (n.d.). Does it have a prefix or a suffix? Retrieved from https://learnenglishteens.britishcouncil.org/exams/grammar-vocabulary-exams/doesit-have-prefix-or-suffix
  - OXFORD UNIVERSITY PRESS. (n.d.). Business. Retrieved from https://elt.oup.com/student/englishfile/upperint3/vocabulary/business?cc=mx&selLang uage=es

Topic 10 Fact or fiction

This topic focuses on quantifiers, articles, vocabulary about science and collocations.

#### **Teaching notes**

• The first part of the topic focuses on quantifiers. Students are familiar with them, and they should know what they mean. The rules here can be overwhelming, we suggest focusing on the examples and encouraging them to use what sounds right. It is important to highlight that all can be used without a noun when it is followed by a relative clause ("I've forgotten all/everything (that) I did yesterday"). It is also relevant to emphasize that here the verb agrees with the object pronoun (all of them are, most of it is, etc.). Regarding no, none, and any, remind students that double negatives must not be used. It is also important to point out that students can use not + either instead of neither... nor in spoken English to sound less formal (Alex didn't come and Jorge didn't (come), either). For more practice, we suggest the following resource.

BRITISH COUNCIL. (n.d.). *Quantifiers*. Retrieved from https://learnenglish.britishcouncil.org/grammar/english-grammar-reference/quantifiers

The second part talks about articles. Students should know the basic rules; it is important to
highlight the use of articles with institutions, geographical, and other place names like streets.
Regarding geographical names, it is relevant to point out that most of the time if it sounds well,
it is correct. Focus on the rules that are different. For more practice, we suggest the following
resource.

University of Victoria. (n.d.). *Articles - Fine-tuning* 1. Retrieved from https://continuingstudies.uvic.ca/elc/studyzone/490/grammar/articles-fine-tuning1

• The last part of the topic focuses on vocabulary about science and collocations. For more practice, we suggest the following resource.

OXFORD UNIVERSITY PRESS. (n.d.). *File 10: Progress Check*. Retrieved from https://elt.oup.com/student/americanenglishfile/levelo4/level4tests/level4file10?cc=mx&selLanguage=es

Topic 11 Sharpening the pencil

This topic focuses on compounds of some, any, no, every, relative clauses, and vocabulary about euphemisms.

#### Teaching notes:

• Students should be familiar with the first part of the topic. However, it is important to highlight that when we use *compounds of some* in questions, these are usually the object of the question. For more practice, we suggest the following resources.

- englisch-hilfen.de (n.d.). something, anything, someone, anyone, somewhere, anywhere

   Exercise. Retrieved from https://www.englisch-hilfen.de/en/exercises/confusing\_words/something\_anything.htm
- GrammarBank.com. (n.d.). No / Every Compound Forms. Retrieved from https://www.grammarbank.com/no-every-compounds.html
- By now, students know what clauses are, the focus here is in identifying the structure and how
  to use defining and non-defining relative clauses. If you have an advanced class, we suggest
  introducing whom. For more practice, we suggest the following resources.
  - Test-English. (n.d.). Relative clauses defining and non-defining. Retrieved from https://test-english.com/grammar-points/b2/relative-clauses/
  - University of Victoria. (n.d.). Whom, Whose, and Who's. Retrieved from https://continuingstudies.uvic.ca/elc/studyzone/410/grammar/410-whom-whose-whos
- The last part of the topic focuses on euphemisms. Many of these are new for students, we suggest using flashcards and eliciting examples from students. For more practice, we suggest the following resources.
  - LIVEWORKSHEETS. (n.d.). *Euphemisms*. Retrieved from https://www.liveworksheets.com/ia1267258ek
  - Palomares, M. (n.d.). Euphemisms. Retrieved from https://quizlet.com/\_dcduqx?x=1qqt&i=b2vsm

# Topic 12 Ahead of the curve

This topic focuses on ellipsis and substitution, conjunctions, and vocabulary about titles in the workplace.

# **Teaching notes**

- The first part of the topic might be new for students. Here the focus is on fluency, we recommend highlighting that we cannot remove the subject pronoun after *before*, *after*, *because*, *when*, and *while*. For more practice, we suggest the following resources.
  - BRITISH COUNCIL. (n.d.). *Ellipsis*. Retrieved from https://learnenglish.britishcouncil.org/grammar/c1-grammar/ellipsis
  - OXFORD UNIVERSITY PRESS. (n.d.). *Unit 5 Exercise 2 Ellipsis*. Retrieved from https://elt.oup.com/student/solutions/advanced/grammar/grammar\_o5\_o22e?cc=mx&selLanguage=es
- Students should be familiar with the second part of the topic, the emphasis here is on practice. For more exercises, we suggest the following resources.

- University of Victoria. (n.d.). Basic Subordinating Conjunctions 1. Retrieved from https://continuingstudies.uvic.ca/elc/studyzone/330/grammar/subcon1
- University of Victoria. (n.d.). The Death Car: Exercise on Conjunctions and Transitions.
   Retrieved from https://continuingstudies.uvic.ca/elc/studyzone/410/reading/deathqz/
- The last part of the topic focuses on vocabulary. For more practice, we suggest the following resources.
  - o blair english. (n.d.). *Corporate/Business job hierarchy vocabulary exercise*. Retrieved form http://www.blairenglish.com/exercises/business/exercises/hierarchy/hierarchy.html
  - ESOL Courses. (n.d.). English for Work Completing Job Applications. Retrieved from https://www.esolcourses.com/content/exercises/wordmatch/7/job-applicationsquiz1.html
  - OXFORD online english. (n.d.). *Working In An Office Listening Lesson (B1-B2)*. Retrieved from https://www.oxfordonlineenglish.com/working-in-an-office

# Topic 13 Tangled timelines

The topic focuses on mixed conditionals, the inversion with negative adverbials, and vocabulary regarding different ways of saying "if".

# Teaching notes

- Students have been introduced to the topic of mixed conditionals. In this section, it is important
  to focus on reviewing the conditionals type 2 and 3. If you have an advanced class, you can point
  out that continuous forms (past continuous or present perfect continuous) are also used in the
  if-clause. For more practice, we suggest the following resources.
  - o OXFORD UNIVERSITY PRESS. (n.d.). *Unit 9 Exercise 2 Mixed conditionals*. Retrieved from
    - https://elt.oup.com/student/solutions/upperint/grammar/grammar\_o9\_o22e?cc=mx&s elLanguage=es
  - Test-English. (n.d.). Mixed conditionals If I were you, I wouldn't have done it. Retrieved from https://test-english.com/grammar-points/b2/mixed-conditionals/
- In the second part of the topic, it is important to encourage students to use inversions where
  appropriate, not overusing them. Point out that after No sooner... we use than, but after
  Hardly/Scarcely we use when or before. For more practice, we suggest the following resources.
  - BRITISH COUNCIL. (n.d.). Inversion after negative adverbials. Retrieved from https://learnenglish.britishcouncil.org/grammar/c1-grammar/inversion-after-negative-adverbials

- Test-English. (n.d.). Inversion with negative adverbials adding emphasis. Retrieved form https://test-english.com/grammar-points/b2/inversion-negative-adverbials/
- The last part of the topic focuses on different ways of saying *if*. For more practice, we suggest the following resource.

Test-English. (n.d.). *Unless, even if, provided, as long as, etc. – other expressions in conditionals*. Retrieved from https://test-english.com/grammar-points/b2/unless-even-if-provided-as-long-conditionals/

# Topic 14 A clean bill of health

The topic focuses on clauses of contrast, purpose, reason, and result, as well as discourse markers and vocabulary about health.

#### **Teaching notes**

• The first part of the topic focuses on clauses of contrast, purpose, reason, and result. Students have already studied clauses of contrast and purpose in topic 9, the aim of this part is to focus on structure and new vocabulary. For more practice, we suggest the following resource.

Test-English. (n.d.). *Clauses of contrast, purpose, reason and result*. Retrieved from https://test-english.com/grammar-points/b2/clauses-contrast-purpose-reason-result/

- The second part of the topic aims for students to acquire more fluent communication through discourse markers. We suggest the following resources for more practice.
  - CAMBRIDGE. (n.d.). Discourse markers. Retrieved from https://www.cambridgeenglish.org/learning-english/activities-for-learners/b1go61discourse-markers
  - Test-English. (n.d.). Discourse markers linking words. Retrieved from https://test-english.com/grammar-points/b2/discourse-markers/
- The last part of the topic focuses on vocabulary about health, we suggest the following resources for more practice.
  - BRITISH COUNCIL. (n.d.). Health. Retrieved from https://learnenglish.britishcouncil.org/vocabulary/b1-b2-vocabulary/health
  - OXFORD online english. (n.d.). *Going to the Doctor Listening Lesson (B1)*. Retrieved from https://www.oxfordonlineenglish.com/going-to-the-doctor

# Topic 15 Getting on our soapbox

The topic focuses on the subjunctive, cleft sentences, and vocabulary about politics.

#### **Teaching notes**

• The first part of the topic focuses on the subjunctive mood. Students have seen uses of it in conditional structures. Make emphasis on the verbs and adjectives that require the subjunctive mood. For more practice, we suggest the following resource.

EnglishCLUB. (n.d.). *Subjunctive Quiz*. Retrieved from https://www.englishclub.com/grammar/subjunctive-quiz.php

- The second part talks about cleft sentences. Here the focus should be on how certain words or phrases add emphasis to what we are saying. These sentences have a specific intonation pattern, encourage students to imitate it. We suggest the following resources for more practice:
  - CAMBRIDGE. (n.d.). Cleft sentences. Retrieved from https://www.cambridgeenglish.org/learning-english/activities-for-learners/b2go58cleft-sentences
  - Oxford UNIVERSITY PRESS. (n.d.). 10A adding emphasis (2): cleft sentences. Retrieved from
    - https://elt.oup.com/student/englishfile/advanced3/grammar/file1o/grammar1o\_ao1?cc =mx&selLanguage=es
  - Test-English. (n.d.). Cleft sentences adding emphasis. Retrieved from https://test-english.com/grammar-points/b2/cleft-sentences/
- The last part of the topic focuses on vocabulary about politics. We suggest using flashcards to study the terms and the following resources for extra practice.
  - Khan Academy. (2023). Media as a linkage institution. Retrieved from https://www.khanacademy.org/humanities/us-government-and-civics/us-gov-political-participation/us-gov-the-media/v/media-as-a-linkage-institution
  - o Palomares, M. (n.d.). *Vocabulary about politics*. Retrieved from https://quizlet.com/\_dcemfz?x=1jqt&i=b2vsm



# Learning outcomes

# Learning outcome 1

Name	Learning outcome 1
Description	The student will create a video discussing an event that changed the world and describe what they would have done differently for this event to have a better impact on the world.
Instructions	<ol> <li>Individually, search online and find an event that changed the world, for example, World War II, the Industrial Revolution, the Fall of the Berlin Wall, among others.</li> </ol>
	<ol> <li>In a document, write a script you will use for a 2-3-minute video that contains the following:</li> </ol>
	<ul> <li>a. A description of the event in general. Mention what happened, when, where, and the impact it had on the world.</li> <li>b. A description of three of the most important aspects of that event and the consequences that originated from them.</li> <li>c. A description of what you would have done differently to make things better, regarding those three aspects.</li> <li>d. A description of how these changes you propose would make the world better and what you wish for future generations.</li> </ul>
	<ol> <li>Then, create visual aids that you will use to illustrate your ideas in a video and record it.</li> </ol>
	<ul> <li>a. Do not forget to cite your sources in APA format and include them at the end of the presentation.</li> <li>b. To make the video, you can use tools like Canva, Adobe Express, Genial.ly, PowerPoint, Google Slides, or any other tool to make your video.</li> </ul>
	4. It is important to have a title for the video and a proper structure: Introduction, body, and conclusion. Moreover, you MUST appear in the video while speaking. Therefore, it is advisable to practice at least two or three times before you start recording.
	<ol><li>Finally, record your video and upload it to YouTube and upload the YouTube link and your script in its proper section.</li></ol>
	Note
	If you want to learn how to create and share videos, follow this tutorial.

	"How to create videos: share a video on YouTube", click <a href="here">here</a> .
Demonstration	Deliver your learning outcome based on the evaluation criteria shown in the following rubric.

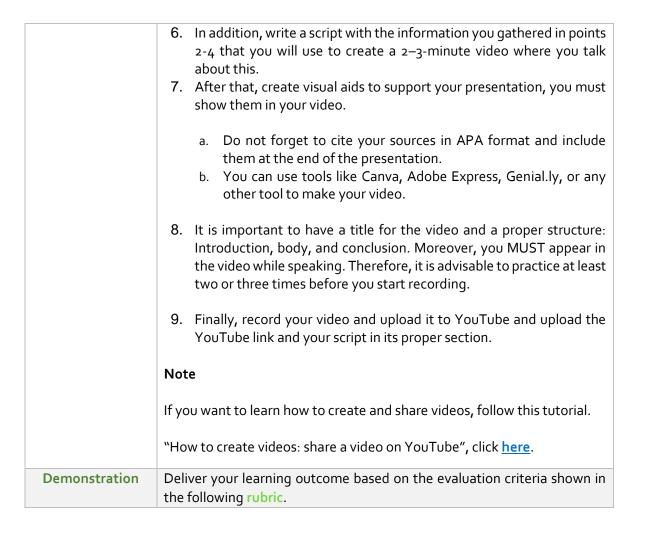
# Learning outcome 2

Name	Learning outcome 2			
Description	The student will create a video of a pitch for an innovative product that solves a safety need to practice the grammar and vocabulary elements of			
	module 2.			
Instructions	1. Individually, think about the dangers of not being safe at home and what situations could make your house vulnerable.			
	2. Next, create a new product or service that can make your house more secure. Keep it simple. The product or service can consist of modifying something that already exists or creating something completely new, just do not show something that already exists as an innovation, change something. Then define the ideal target audience for this product.			
	3. After that, write a script to describe the problem you identified, how the new product or service is the only one that can solve it, and the impact this solution would have on people's lives. Be as dramatic as possible. Look for statistics or facts that can make the problem and the solution tangible. Make sure to include in the script how much money you have raised from previous investors (obviously this is made up), what you are asking the sharks to invest, and what percentage of the company you are willing to give for it (equity).			
	4. Then, create visual aids to support your presentation, including a draft of what the product or service would look like.			
	<ul><li>a. Do not forget to cite your sources in APA format and include them at the end of the presentation.</li><li>b. You can use tools like Canva, Adobe Express, Genial.ly, or any other tool to make your video.</li></ul>			
	5. Now, use all the things you created in steps 1-5 and make a 2–3-minute video where you give your pitch.			
	a. You can look at these videos for inspiration.			
	<ul> <li>Shark Tank Global. (2022, May 27). The "Best Pitch Ever!"</li> <li>On Shark Tank With Haven   Shark Tank US   Shark Tank</li> </ul>			

	<ul> <li>Global [Video file]. Retrieved from https://www.youtube.com/watch?v=D83MdEeYe6g&amp;t=9s</li> <li>Shark Tank Global. (2022, April 15). The Sharks Struggle To Understand Doorbot's Value   Shark Tank US   Shark Tank Global [Video file]. Retrieved from https://www.youtube.com/watch?v=um-iVXiXedc</li> <li>b. You can use tools like Canva, Adobe Express, Genial.ly, or any other tool to make your video.</li> <li>1. It is important to have a title for the video and a proper structure:</li> </ul>
	Introduction, body, and conclusion. Moreover, you MUST appear in the video while speaking. Therefore, it is advisable to practice at least two or three times before you start recording.
	2. Finally, record your video and upload it to YouTube and upload the YouTube link and your script in its proper section.
	Note
	If you want to learn how to create and share videos, follow this tutorial.
	"How to create videos: share a video on YouTube", click here.
Demonstration	Deliver your learning outcome based on the evaluation criteria shown in the following rubric.

# Learning outcome 3

Name	Learning outcome 3
Description	The student will create a video where they will describe an initiative to make the world a better place to practice the grammar and vocabulary elements of module 3.
Instructions	<ol> <li>First, imagine you are the CEO of one of the biggest companies in the world and you are asking people to support a series of actions you will start developing soon to make the world a better place.</li> <li>Individually, think of at least 10 things big companies could do to make the world better and choose five.</li> <li>Now, research the positive impact those five actions could have on the world. Find at least three reliable sources that talk about this.</li> <li>Next, choose a company where you would be the CEO and think about what that company could do to perform those five actions. It can be a collaboration between your company and others.</li> <li>Then, explain the actions in detail and the positive impact they would have on the world so you can convince people to support your ideas.</li> </ol>



#### Learning outcome 1. Rubric

Performance level				
Evaluation criteria	Highly competent 100%-86%	Competent 85%-70%	Have not developed the competence yet 69%-0%	%
	35-30 points	29-25 points	24-o points	
	The student uses the	The student uses the	The student uses	
	appropriate tenses to	appropriate tenses to	narrative tenses	
	describe the event in	describe the event	incorrectly to describe	
1. Description	detail (narrative	(narrative tenses) but	the event and forgets to	
of the event	tenses) saying what	forgets to mention one	mention two or more of	35
	happened, when,	of these information	these information	
	where, and the impact	points: what happened,	points: what happened,	
	it had on the world.	when, or where.	when, or where. The	
		However, they do	student forgets to	

	The student sounds	mention the impact this	mention the impact this	
	confident and presents	event had on the world.	event had on the world.	
	with an excellent level			
	of fluency and	The student sounds	The student does not	
	accuracy, and the	confident and presents	sound confident and	
	visual aids effectively	with an acceptable level	presents with an	
	support their ideas.	of fluency and accuracy,	unacceptable level of	
		and the visual aids	fluency and accuracy.	
	The student makes 0-3	effectively support their	The visual aids do not	
	grammar/spelling	ideas.	support their ideas.	
	mistakes, and the		' '	
	narration follows a	The student makes 4-10	The student makes more	
	logical order.	grammar/spelling	than 11	
	iogical orderi	mistakes, and the	grammar/spelling	
		narration follows a	mistakes, and the	
		logical order.	narration does not follow	
		logical order.	a logical order.	
	35-30 points	29-25 points	24-o points	
	The student	The student describes	The student describes	
	thoroughly describes	three of the most	two or one of the most	
	three of the most	important aspects of this	important aspects of this	
	important aspects of	event and their	event and their	
	this event and their	consequences.	consequences.	
	consequences.			
		The student uses	The student uses	
	The student uses	comparatives to state	comparatives incorrectly	
a Description	comparatives to state	why those three aspects	to state why those three	
<ol><li>Description of the most</li></ol>	why those three	were relevant.	aspects were relevant.	
	aspects were relevant.			
important aspects and		The student sounds	The student does not	35
their	The student sounds	confident and presents	sound confident and	
consequences	confident and presents	with an acceptable level	presents with an	
consequences	with an excellent level	of fluency and accuracy,	unacceptable level of	
	of fluency and	and the visual aids	fluency and accuracy.	
	accuracy, and the	effectively support their	The visual aids do not	
	visual aids effectively	ideas.	support their ideas.	
	support their ideas.		' '	
		The student makes 4-10	The student makes more	
	The student makes 0-3	grammar/spelling	than 11	
	grammar/spelling	mistakes, and the	grammar/spelling	
	mistakes, and the	narration follows a	mistakes, and the	
	mistakes, and the	logical order.	inistance, and the	
		logical order.		

	narration follows a logical order.		narration does not follow a logical order.	
	30-26 points	25-21 points	20-o points	
	The student carefully	The student describes	The student fails to	
	describes the changes	the changes they would	correctly describe the	
	they would make to	make to at least two	changes they would	
	those three aspects	aspects and the impact	make to at least two	
	and the impact they	they would have in the	aspects and the impact	
	would have on the	world using the	they would have on the	
	world using the appropriate	appropriate conditionals, and their wishes for	world.	
	conditionals, and their	future generations with	The student does not use	
	wishes for future	the correct grammar	the appropriate	
	generations with the	structure.	conditionals, and their	
3. Description	correct grammar		wishes for future	
of the	structure.	The student sounds	generations are not	
changes,		confident and presents	grammatically correct.	
their impact,	The student sounds	with an acceptable level	,	30
and wishes for future	confident and presents	of fluency and accuracy,	The student does not	
generations	with an excellent level	and the visual aids	sound confident and	
generations	of fluency and	effectively support their	presents with an	
	accuracy, and the	ideas.	unacceptable level of	
	visual aids effectively		fluency and accuracy.	
	support their ideas.	The student makes 4-10	The visual aids do not	
		grammar/spelling	support their ideas.	
	The student makes o-3	mistakes, and the		
	grammar/spelling	narration follows a	The student makes more	
	mistakes, and the	logical order.	than 11	
	narration follows a		grammar/spelling	
	logical order.		mistakes, and the	
			narration does not follow	
			a logical order.	
			Total	100%

# Learning outcome 2. Rubric

Performance level				
Evaluation criteria	Highly competent 100%-86%	Competent 85%-70%	Have not developed the competence yet 69%-0%	%
	35-30 points	29-25 points	24-o points	
	The problem is clearly described and well-	The problem is described and defined	The problem is vague,	
	defined. The problem	but could be more	unclear, or poorly defined. The problem is not	
	is relevant to the	specific or clear. The	relevant to the target	
	target audience and	problem is not too	audience or has little or no	
1. Description	has a significant	relevant to the target	impact on their lives. The	
of the	impact on their lives.	audience and has some	problem is not supported	35
problem	The problem is	impact on their lives.	by any evidence or	33
-	supported by credible	The problem is	statistics, or they are	
	evidence and	supported by some	irrelevant or inaccurate.	
	statistics.	evidence or statistics,		
		but they may not be		
		very credible or		
		convincing.		
	35-30 points	29-25 points	24-o points	
	The solution is clearly	The solution is	The solution is vague,	
	explained and well-	explained and	unclear, or poorly	
	designed. The	designed but could be	designed. The solution is	
	solution is original and creative. The solution	more specific or clear. The solution is	not original or creative. The solution does not	
	directly addresses the	somewhat original or	address the problem, or it	
2. Description	problem and provides	creative. The solution	is not feasible or effective	
of the	a real and effective	addresses the problem	at all. The solution is not	35
solution	way to solve it. The	but may not be	supported by any	33
	solution is supported	executable or	evidence or statistics, or	
	by credible evidence	effective. The solution	they are irrelevant or	
	and statistics.	is supported by some	inaccurate.	
		evidence or statistics,		
		but they may not be		
		very credible or		
		convincing.		
	30-26 points	25-21 points	20-0 points	30

The visual aids are clear, attractive, and professional. They enhance the presentation and support the main points of the problem and the solution. They include a draft of the product or service that shows its features and benefits.

The student demonstrates a prominent level of accuracy and knowledge using grammar and vocabulary items related to the topics such as used to, be used to, and get used to correctly in different contexts. The student can choose between gerunds and infinitives appropriately; can use past modals to express regrets and preferences; can use the passive voice in different tenses and with reporting verbs; can use clauses of contrast and purpose accurately; and can use quantifiers and articles correctly with

The visual aids are clear and appropriate but could be more attractive or professional. They relate to the presentation and support some of the main points of the problem and the solution. They include a draft of the product or service that shows some of its features and benefits.

The student demonstrates adequate accuracy and knowledge of the grammar and vocabulary items related to the topics. The student can use used to, be used to, and get used to mostly correctly in different contexts; can choose between gerunds and infinitives with some accuracy; can use past modals to express regrets and preferences with some variation; can use the passive voice in some tenses and with some reporting verbs; can use clauses of contrast and purpose with some accuracy; and can use quantifiers and

The visual aids are unclear, unattractive, or unprofessional. They distract from the presentation or do not support the main points of the problem and the solution. They do not include a draft of the product or service, or it does not show its features or benefits clearly.

The student demonstrates a low level of accuracy and knowledge of the grammar and vocabulary items related to the topics. The student can use used to, be used to, and get used to incorrectly or inconsistently in different contexts; can choose between gerunds and infinitives randomly or incorrectly; can use past modals to express regrets and preferences incorrectly or repetitively; can use the passive voice incorrectly or rarely in different tenses and with reporting verbs; can use clauses of contrast and purpose incorrectly or rarely; and can use quantifiers and articles incorrectly or inconsistently with

 Visual aids, grammar, vocabulary, and performance

uncountable and	articles mostly	uncountable and plural	
plural nouns.	correctly with	nouns.	
	uncountable and plural		
The performance is	nouns.	The performance is not	
confident, engaging,		confident, engaging, or	
and persuasive. The	The performance is	persuasive. The presenter	
presenter uses	somewhat confident,	uses inappropriate	
appropriate language,	engaging, or	language, tone, or body	
tone, and body	persuasive. The	language. The presenter	
language. The	presenter uses mostly	does not follow the script	
presenter follows the	appropriate language,	or goes over or under the	
script and keeps	tone, and body	time limit significantly.	
within the time limit.	language. The		
	presenter mostly		
	follows the script and		
	keeps close to the time		
	limit.		
		Total	100%

# Learning outcome 3. Rubric

Performance level				
Evaluation criteria	Highly competent 100%-86%	Competent 85%-70%	Have not developed the competence yet 69%-0%	%
	35-30 points	29-25 points	24-o points	
	The student provides	The student provides	The student provides	
	relevant and well-	general information	general information about	
	researched	about the five actions	less than five actions they	
	information about the	they propose, their	propose, their positive	
	five actions they	positive impact on the	impact on the world, and	
	propose, their positive	world, and how their	how their company would	
1. Content	impact on the world,	company would	implement them.	35
	and how their	implement them.		
	company would		The student cites less	
	implement them.	The student cites at	than two sources in APA	
		least two sources in	format, cites them	
	The student cites at	APA format and	incorrectly, and includes	
	least three sources in	includes them at the	them at the end of the	
	APA format and			

	includes them at the	end of the	presentation or does not	
	end of the	presentation.	include them at all.	
	presentation.	·		
	35-30 points	29-25 points	24-o points	
	The student delivers a	The student delivers a	The student delivers a	
	2—3-minute video that	2–3-minute video	video that does not meet	
	is engaging, well-	somewhat engaging,	the time requirements, it	
	organized, and	well-organized, and	is not engaging, well-	
	supported by visual	supported by visual	organized, or supported	
	aids.	aids.	by visual aids.	
			·	
	The student speaks	The student speaks	The student does not	
	clearly, confidently,	clearly, confidently,	speak clearly, confidently,	
	and fluently.	and fluently enough.	or fluently enough.	
2. Performance				35
	The student	The student	The student	
	demonstrates a	demonstrates a	demonstrates a limited or	
	thorough and	satisfactory and	incomplete	
	insightful	accurate	understanding of the task	
	understanding of the	understanding of the	and the grammar aspects	
	task and the grammar	task and the grammar	and produces a vague or	
	aspects and produces	aspects and produces a	inconsistent video that	
	a clear, coherent, and	clear and coherent	meets few or none of the	
	convincing video that	video that meets most	requirements.	
	meets all the	of the requirements.		
	requirements.			
	30-26 points	25-21 points	20-0 points	
	The student uses	The student uses	The student uses some	
	correct and varied	mostly correct and	correct and varied	
	grammar structures	varied grammar	grammar structures	
	related to the topics	structures related to	related to the topics	
	covered in the module	the topics covered in	covered in the module but	
	and makes few or no	the module but makes	makes frequent errors.	
3. Grammar	errors and shows a	occasional errors. The	The student can form	30
	wide range of	student can form	simple sentences using	
	structures. The	complex sentences	compounds of some, any,	
	student can form	using compounds of	no, every; relative clauses;	
	sophisticated	some, any, no, every;	euphemisms; ellipsis and	
	sentences using	relative clauses;	substitution;	
	compounds of some,	euphemisms; ellipsis	conjunctions; titles in the	
	any, no, every;	and substitution;	workplace; mixed	

relative clauses; euphemisms; ellipsis and substitution; conjunctions; titles in the workplace; mixed conditionals; inversion with negative adverbials; diverse ways of saying if; clauses of contrast, purpose, reason, and result; discourse markers; vocabulary about health; the subjunctive; cleft sentences; vocabulary about politics.

conjunctions; titles in the workplace; mixed conditionals; inversion with negative adverbials; diverse ways of saying if; clauses of contrast, purpose, reason, and result; discourse markers; vocabulary about health; the subjunctive; cleft sentences; vocabulary about politics.

conditionals; inversion with negative adverbials; diverse ways of saying if; clauses of contrast, purpose, reason, and result; discourse markers; vocabulary about health; the subjunctive; cleft sentences; vocabulary about politics.

Total 100%

